

My Chick



Written by Jane Creed and Debs Bragard

Before reading

Talking Time

- Read the title to your child and talk about the picture. Read the blurb on the back cover to your child.
- Look through the book together, talking about the pictures but do not read
 the words. You could use the suggestions below.

Content: Hens sit on their eggs so the eggs keep warm until they hatch. Some hens have too many eggs so they need help.

Front Cover: What can you see? This is a baby hen – a chick.

Page 1: The hen sits on her eggs but there are too many. These eggs will get cold. Can the boy help?

Page 2: Where does he put the eggs? Why?

Focus question- Read this to your child.

How did the boy help the hen?

Focus phonics- Ask your child to say each phoneme (sound).

qu Qu ng sh Sh ar ch Ch ee

Focus words - Ask your child to read each word by 'sounding out' and blending.

eggs chick needs see keep cheep chill

Focus 'tricky' words- Please help your child to read these words.

my she her so have

During Reading

- Listen to your child reading. Remind them to 'sound out' and blend to read the words. Help them if they get stuck.
- Help them to think about what they are reading by asking questions and talking about the pictures and/or words. Explain meanings of new words if necessary.
- Enjoy reading this book with your child!


My Chick




Written by Jane Creed and Debs Bragard




The hen sits on her eggs in the barn. She has lots of eggs so she needs my help.



Quick! The eggs must go on a hot shelf. I will keep her eggs hot.



I can see a crack in the hard shell. Cheep, cheep!



Sh! I can see a chick pecking at the shell. It is peeping at me.



The chick is here! I can pick it up in my hand!



The chicks sleep in a box. I have a hot lamp so the chicks do not get a chill.



I love my chick. It is the best chick on the farm.

After Reading

Talking Time and Focus Question

- Ask the focus question and talk about the answer.
- Encourage your child to talk about the book by asking questions and looking at the pictures together.

Fun with Phonics

Play one of these games with your child. Ask your child's teacher how to play.

- Fast Phonemes
- I-Spy a Grapheme
- Spot the Word
- Speedy Read a Focus Word or Tricky Word

Published by BC Education Ltd First published 2022 Text © BC Education Ltd

Illustrations © BC Education Ltd

All photographs used in this book have been purchased for commercial use under the Freepik Premium Licence Agreement or used under a Creative Commons License - CCO 1.0 Universal (CCO 1.0) Public Domain Licence

All rights reserved. Apart from any use permitted under UK copyright law, no part of this publication may be reproduced or transmitted in any form or by any means, electronic or mechanical, including photocopying and recording, or held with any information storage and retrieval system, without permission in writing from the publisher or under licence from the Copyright Licensing Agency Limited. Further details of such licences (for reprographic reproduction) may be obtained from the Copyright Licensing Agency Limited: https://www.cla.co.uk/

Printed in the UK

Orders: Please contact BC Education Ltd by email: admin@bced.co.uk

First Class Phonics Read after Set 3.11 Phase 3 Unit 11b NF



My Chick

How did the boy help the hen?



Focus phonics qu ng sh ar ch ee

'Tricky' words my she her so have



First Class Phonics Readers From BC Education www.bced.co.uk